

BY CASTEL ENGINEERING

The accessories for an easy and complete professional installation

Castel Engineering is a Belgian company specialized in the extrusion and injection moulding of plastic parts mainly for the HVAC-R industries. Founded in 1987 as a small company, it has been growing ever since to become a European leader and a standard reference for quality.

The wide variety of product ranges provides highquality components for clean- and coldroom, panel and refrigerated door manufacturers as well as for the installation of air conditioners.

With ideal locations for logistics, Castel Engineering Group of companies is proud to serve over 70 countries around the world. Castel Engineering Polska Sp zoo, located in Poland, takes care of the Eastern European markets. Rodigas srl, Italian manufacturer and a European leader in the production of brackets for air conditioning installations and many other accessories also for solar photovoltaic applications, joined our group in 2019.

Disclaimer

V.2022-I-30-ENG

Hereinafter the terms "we", "our", "ourselves", "us" refer to Castel Engineering sprl and Affiliates or sister companies. The products mentioned in this document are meant to be purchased, installed, periodically checked and maintained only by professionals specialised in Heating, in Ventilation, in Air-Conditioning or in Refrigeration (HVAC-R) that are supposed to have sufficient professional know-how to select the right product according to their intended use and their installation. Any product disposal is at the sole and entire responsibility and expense of the installer, and should be done in respect with all regulations in application at the installation site. We advise our customers to check whether the products they choose are appropriate for their intended use as their application, use, execution, installation and maintenance are carried out of our control Those who in any way handle our products are sole responsible for determining (a) the suitability of the products for their intended use, (b) the appropriate manner of processing and maintaining the product to ensure safety and quality and (c) chemical physical and health effects related to those activities (d) to inform themselves in order to be able to decide if specific data are necessary prior to their installation in respect to climatic and environment conditions, norms and regulations in application at the locations of storage and installation. (e) to control if the supporting structure on which the product(s) will be installed is resistant enough for the intended use. (f) to use appropriate tools and fixing materials for the installation and for the maintenance. Customers, installers and third parties are sole responsible for damages or failures in performance resulting from misuse, abuse, neglect or improper handling, transporting or storage. Until installed our products must remain in their original packaging, sheltered from climatic conditions. Our warranty is exclusively limited to the supply of a product of constant quality according to our standards. If our product liability is confirmed, the limited warranty will only be such as, at our sole discretion, to make available equivalent or similar replacement goods in conformity to our standards of quality to replace the goods considered faulty. Notwithstanding the care we take to conceive and to manufacture our products, a little difference in the color can be noticed between batches of different production runs. This is inherent to our production processes and technological limits of our equipment. When mentioned, dimensions are rounded off and are not meant for manufacturing purposes Tolerances apply. Unless specifically mentioned in the document, all data, whenever a notion of safety factor or safety parameter to be taken into account may implied or requested, is expressed without.

Technical datasheets are available on written request. We reserve us the right to modify all data contained in this document without prior notice. We recommend you contact us before quoting your customers.

The information in this document has been carefully checked and is believed to be accurate. However no responsibility is assumed nor for translating nor typographical nor for proofreading errors neither omissions. Due to the evolution of standards, materials, equipment or other reasons, the characteristics indicated by text or representations or illustrations or drawings and depicted products in this document are not binding for us until our services have specifically confirmed them. Unless otherwise specified, in all our communications, pricelists, quotations, order confirmations and other commercial documents, all our prices are always expressed without taxes.

Purchasing from Castel Engineering sprl or its Affiliates is submitted to its General Conditions of Sale. They can be found on the website http://www.castel-engineering.com or can be obtained by a simple written request to info@castel-engineering.com

All pictures and drawings in this literature are for illustration purposes only. Data may change without prior notice and are subject to tolerances. Castel Engineering Sprl., its Affilates and its Distributors cannot be held liable for typographical errors, layout errors or technical misinformation contained herein.

This catalogue cancels and replaces all former versions. It is the sole responsibility of the customers to request to obtain the most recent version in force of this catalogue. Copyright © 2022 - Castel Engineering srl - Belgium - www.castel-engineering.com - All rights reserved, including right to translate

Castel Engineering Belgiur

70

COUNTRIES

THE WORLD

AROUND



Castel Engineering Polska Sp. z o.o.



Rodigas Srl





Roof Inlet + Flexy Tube



ClimClick[®] + mini FrameFoot[®]

SpeediDuct®

06 ABOUT CASTEL

06 The company

Our values

Production

Engineering solutions

Manufacturing quality

Fully in-house

Respect for the environment

Protect your linesets

12

CASTEL ENGINEERING DUCTS OVERVIEW

14 SpeediDuct[®] Installation instructions SpeediDuct®

Flexy Kit Parts

24 OptimalDuct Installation instructions

OptimalDuct Flexy Kit Parts

32 ClimClick®

Installation instructions ClimClick® Flexy Kit Parts

40 EcoDuct

Installation instructions EcoDuct Parts

46 ArticaDuct

Installation instructions ArticaDuct Flexy Kit Parts

54 CastelPlus®

66 AcquaRing®

Floor Supports -Mountblocks Anti-vibration Pads Rubberblocks Roof Inlets Easybend Wall Sleeve - Split Covers Roof Bracket Vibration Dampers

Installation Instructions Rigid Drain Pipes Accessories - Parts Pre-installation Boxes Condensation Trays



3



Rubberblocks

78 FrameFoot®

FF4 FF2 Extension Module Mini FrameFoot® Heat Pump support VRF Support

Castel Engineering

Our values

4

As a manufacturer Castel Engineering is aware that modern economy requires constant and swift adaptation, while diversification of the offer will ensure a growing market share.





New rubber production equipment

Products of very high quality

Though the tendency is towards a never-ending downwards spiral of cheaper products, we commit ourselves to still manufacture products of very high quality. Thanks to full control of our production processes and tool conceptions, we have been able to keep our commitments while remaining the most competitive.



A personal approach

We consider it our duty to support our customers with their requests. We are keen on sharing our expertise in order to allow them to opt for the best suitable solution for their projects. Communication is crucial. We take care of every customer with an individual and personal approach. Our multilingual sales team will follow up your requests step by step, so as to understand your needs, advise the selection of the right products, send a quotation and ensure that your order is delivered at your warehouse.



Stock and transport

Keeping a well-filled stock is another service we provide to our customers. Our H.Q. on-site storage has a capacity of 26.000m². Offering fast and competitive transport solutions is also part of our service.



Production

We have reached an ever growing consumption of 3.500 ton raw materials to feed the machinery park that Castel Engineering currently houses at its H.Q. to serve and extend our offer and services to the customers.

Our Research and Development department, equipped with rapid 3D prototyping equipment, has the task of ensuring that our products keep up with the evolution of technology. Their other key role is to keep on improving existing products and conceiving new ones, with a reduced ecological footprint, complying with new standards.

Engineering solutions

With over 30 years of experience in plastics processing we have been able to gather and increase the essential knowledge to become and remain a European leader. We continuously improve our products to offer an up-to-date response to the constantly changing markets.


We have accumulated a respected know-how in tool design which helps optimizing manufacturing costs while enabling us to produce high quality at the most competitive prices. Many satisfied customers have also entrusted us with the conception and manufacturing of some of their OEM components.

//
The accessories for
an easy and complete
professional installation
//

Manufacturing quality

We can guarantee a high quality of manufacturing thanks to

- > Modern, up-to-date machinery
- > Prime raw materials from renowned industrial suppliers who give us their full support
- > Quality control checks on a regular basis
- > Batch tracing through barcode system.





Fully in-house

The Castel Engineering group has both extrusion and injection moulding production processes as well as rubberblock manufacturing as expertise, which is exceptional in its sector.

Packing is also done "in-house" which allows quality control over the whole process, from raw material processing to products ready packed for dispatch.

Orders are prepared and shipped on a virtually permanent stock availability.

Respect for the environment

We are conscious that natural resources on our planet are limited. Anxious not to waste them we have i.a. :

- > a recycling program that allows us to recover and reuse as much raw materials as possible (i.a. 80 ton rubber per week)
- > packaging, mainly from recycled origin, carefully selected for its minimum ecological footprint
- invested in solar panels to provide much of our > energy requirement
- been purchasing green energy to cover the rest > of our consumption



Protect your linesets

The insulation of linesets is particularly vulnerable to degradation due to climatic conditions and UV radiation. Without proper protection the insulation may crack and crumble, losing its insulation properties.



Energy Saver = Cost Saver

linesets or their insulation get damaged. normal end of life.

Our ducts protect your linesets and, in that sense, contribute to save energy and extend the life of your equipment.



- Air conditioner and heat pump equipment do not operate properly when
- This may lead to an increased energy consumption and finally to higher
- maintenance costs or even require an entire unit replacement before its

Select the right Castel Engineering Duct!

	SpeediDuct®	OptimalDuct	ClimClick®	EcoDuct	ArticaDuct
	SpeediDuct®	□ OptimalDuct	ClimCLick®	ÖEco Duct	ArticaDuct
Type of installation	Premium Top	Smart	Premium Smart	Fast	Fast
Indoor use / outdoor use	■ / ■	• / •	• / •	■ / ■	•/•
Installation speed	++	++	+++	++	++
Installation rigidity	+++	++	+++	++	++
Fitting Assembly	2 parts + screws	1 part clicking	2 parts clicking	1 part clicking	1 part clicking
Duct Length	2 M (6,5 ft)	2 M (6,5 ft)	2 M (6,5 ft)	2 M (6,5 ft)	2 M (6,5 ft)
Fitting assortment in offer	+++	++	++	++	++
Different duct sizes (mm)	70 x 65 mm (2,76 x 2,56") 105 x 75 mm (4,13 x 2,95") 150 x 80 mm (5,91 x 3,15")	60 x 40 mm (2,36 x 1,57") 80 x 60 mm (3,15 x 2,36") 90 x 65 mm (3,54 x 2,56") 110 x 75 mm (4,33 x 2,95")	80 x 60 mm (3,15 x 2,36") 110 x 75 mm (4,33 x 2,95")	80 x 60 mm (3,15 x 2,36") 105 x 60 mm (4,13 x 2,36")	60 x 45 mm (2,36 x 1,77") 80 x 60 mm (3,15 x 2,36") 110 x 75 mm (4,33 x 2,95")
in pure white colour/paintable*	•/•	•/•	■/■		
in ivory colour/paintable*	•/•			•/•	
in cream white colour/paintable*		•			•/•
in black colour/paintable*			■/■		

+++: super, ++: medium, ∎: yes, □: no ALL TRADEMARKS OWNED BY CASTEL ENGINEERING

Better ducts, easier and faster installations

With the SpinFix clip, it's a 1 man job in only 3 steps:

step 1



Fix the bottom parts of the fittings and the duct to the wall.

step 2




Place and rotate the SpinFix clip on the rail inside the duct (cable tie open)

step 3



in the bottom duct and strap the cable tie around them. Avoid crushing the drain hose and linesets !

Standard colours for Ducts



* Our ducts can be painted to blend with any exterior/interior colour palette. In order to ensure good paint adhesion, we recommend following paint manufacturers' instructions for painting plastics (PVC, ASA, PE, PP). We recommend painting in bright colours only



+++: super, ++: medium, ∎: yes, □: no ALL TRADEMARKS OWNED BY CASTEL ENGINEERING










11



Easy to install, fittings with screws Protects the linesets and the unit Helps saving energy Extends the units life cycle Aesthetic Design Paintable UV-Resistant


> SpeediDuct® covers it all, from the unit to the wall

SpeediDuct[®] in 3 different sizes



70 x 65 mm (2,76 x 2,56")

105 x 75 mm (4,13 x 2,95")





150 x 80 mm (5,91 x 3,15")

Product features and benefits

1 man job	Use the SpinFix-clip to keep ducts contents strapped while installing the cover. Easy and Fast !	- C
Asymmetrical : Easy when installed in corners	Ducts 70 and 105 have an asymmetrical Design. When installed in corners, the smaller duct top side is easy to clip onto the base channel.	
Up to 150mm wide	Duct size 150 is the widest of its kind, ideal for multi-split or heat pump installations. It has 2 SpinFix rails : 1 in the top and 1 in the base channel	
Rigid installation	Top-Bottom fittings assembled with stainless steel screws ensure a rigid installation	
Large selection of fittings	Not all installations are the same. Some require specific fittings like the soffit inlet, the long flat bend with its larger bending radius for linesets.	STR.

SpeediDuct®





2 M (6,5 ft)

6 pcs (12 M)

300M (150 pcs / 25 BOX)

- Made of rigid, shockproof, UV-stabilized fire resistant PVC >
- High-quality (usable from -20° C / -4° F to +60° C / 140° F in a static position) >
- > Thanks to the inside fixation rail, the SpinFix allows you to use cable ties to strap and keep the linesets in place, contributing to the duct rigidity.

	70	
Model	SP.D.70	
Part Nr CW903	0504.00001.013	
Part Nr CI902	0504.00001.011	
A = Width	70mm (2,76")	
B = Height	65mm (2,5")	
L=Length	2 M (6,5 ft)	
Packing	10 pcs (20 M)	
Pallet	500M (250 pcs / 25 BOX)	

Spinfix

- CAT.AIRC 022v1-IX-F00.00000.020		
Castel Engineering srl	Model	SFIX1000
ngine	Part Nr	0508.00008.000
tel Eı	Packing	1000 pcs (Without Cable Tie)
2 Cas		

* For SP.D.150mm (5,9") in CW903 pure white : contact us for availability, MOQ and OIM Please respect the recommendations of paint manufacturers for painting PVC, ASA, PE and PP plastics. We recommend painting in bright colours only.



2 M (6,5 ft)

5 pcs (10 M)

250M (125 pcs / 25 BOX)

15



SpinFix + Cable Ties SFIXCT100

0508.00008.023

10 sets (1set = 100 x SpinFix & Cable Tie)

Flexy Kit

Protects your linesets from the condenser unit to the wall. Saves time when connecting 2 ducts in special architectural configurations





- > 1x Flexible hose
- > 2x Flex connector
- > 1x Flex-end
- > 1x Stainless steel clamp



	70	105
Model	SP.FLEX.70	SP.FLEX.105
Part Nr CW903	0504.00021.075	0504.000121.075
Part Nr CI902	0504.00021.072	0504.000121.072
АхВ	80 x 80 mm (3,15 x 3,15")	140 x 110 mm (5,51 x 4,33")
C (Inside ø)	60 mm (2,36")	80 mm (3,15")
)	70mm (2,76")	80 x 115 mm (3,15 x 4,53")
Hose length	1 M (3,28 ft)	1 M (3,28 ft)
Packing	1 set	1 set
Pallet	80 sets	80 sets

 $\overline{}$

** Flexible Hose and end cap are always in ivory (CI902) colour. SEE ALSO OUR OTHER FLEXIBLE SOLUTIONS in section "Castel Plus (R)"





Wall Cover



70 SP.WC.70 Model Part Nr CW903 0504.00009.016 Part Nr CI902 0504.00009.015 Packing 10 pcs

Connection Piece



Pallet



480 pcs

Model	SP.CP.70
Part Nr CW903	0504.00012.016
Part Nr CI902	0504.00012.015
Packing	10 pcs
Pallet	840 pcs (1) / 1680 pcs (2)

Soffit Inlet

CW903 CI902 pure white ivory			F.
	70	105	
Model	SP.SI.70	SP.SI.105	
Part Nr CW903	0504.00017.016	0504.00117.016	
Part Nr CI902	0504.00017.015	0504.00117.015	
Packing	10 pcs	10 pcs	
Pallet	640 pcs	480 pcs	

* For SPD.150mm (5,9°) FITTINGs in CW903 pure white : contact us for availability, MOQ and OIM Please respect the recommendations of paint manufacturers for painting PVC, ASA, PE and PP plastics. We recommend painting in bright colours only.

1 kit / box







17





SP.WC.105	SP.WC.150*
0504.00109.016	0504.00209.016
0504.00109.015	0504.00209.015
10 pcs	10 pcs
320 pcs	320 pcs









SP.CP.105

SP.CP.105	SP.CP.150*	
0504.00112.016	0504.00212.016	
0504.00112.015	0504.00212.015	
10 pcs	10 pcs	
1680 pcs	840 pcs (1) / 1680 pcs (2)	





Flat Rosette





> A duct can be mounted flush to the vertical wall while the Flat Rosette covers the hole for the linesets to pass through the ceiling.

	70	105	150
Model	SP.FR.70	SP.FR.105	SP.FR.150*
Part Nr CW903	0504.00007.016	0504.00107.016	0504.00207.016
Part Nr CI902	0504.00007.015	0504.00107.015	0504.00207.015
Packing	10 pcs	10 pcs	10 pcs
Pallet	840 pcs	840 pcs (1) / 1680 pcs (2)	840 pcs

Adjustable Flat Bend

CI902

ivory

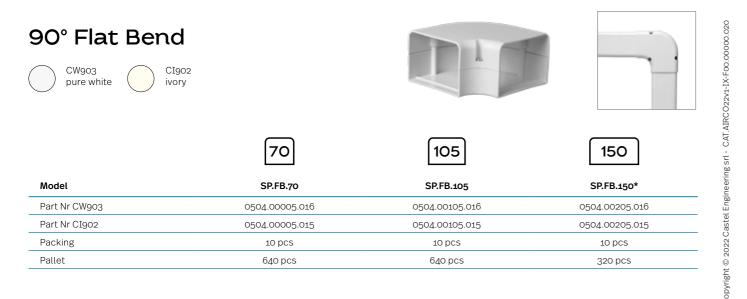
CW903 pure white

- > Adjustable between 90° and 135°
- > Uneven wall surfaces or specific installations may require SpeediDuct® to be connected at various angles, the adjustable flat bend is the flexible solution for this problem

70



Model	SP.AFB.70	SP.AFB.105	
Part Nr CW903	0504.00016.016	0504.00116.016	
Part Nr CI902	0504.00016.015	0504.00116.015	
Packing	10 pcs	10 pcs	
Pallet	640 pcs	320 pcs	



* For SPD.150mm (5,9') FITTINGs in CW903 pure white : contact us for availability, MOQ and OIM Please respect the recommendations of paint manufacturers for painting PVC, ASA, PE and PP plastics. We recommend painting in bright colours only.

45° Flat Bend





Model	SP.FB45.70	SP.FB45.105	SP.FB45.150*
Part Nr CW903	0504.00004.016	0504.00104.016	0504.00204.016
Part Nr CI902	0504.00004.015	0504.00104.015	0504.00204.015
Packing	10 pcs	10 pcs	10 pcs
Pallet	320 pcs	480 pcs	480 pcs

90° Outside Elbow Bend



> To place around the outside corner



Model	SP.EIN.70	
Part Nr CW903	0504.00003.016	
Part Nr CI902	0504.00003.015	
Packing	10 pcs	
Pallet	640 pcs	

90° Inside Elbow Bend

CW903 CI902 ivory To place inside the internal corner			
	70	105	150
Model	SP.EB.70	SP.EB.105	SP.EB.150*
Part Nr CW903	0504.00002.016	0504.00102.016	0504.00202.016
Part Nr CI902	0504.00002.015	0504.00102.015	0504.00202.015
Packing	10 pcs	10 pcs	10 pcs
Pallet	640 pcs	480 pcs	480 pcs

* For SPD.150mm (5,9") FITTINGs in CW903 pure white : contact us for availability, MOQ and OIM Please respect the recommendations of paint manufacturers for painting PVC, ASA, PE and PP plastics. We recommend painting in bright colours only.







19



150	









SP.EIN.150*

0504.00103.016	0504.00203.016
0504.00103.015	0504.00203.015
10 pcs	10 pcs
480 pcs	480 pcs





90° Long Flat Bend



CI902

> Thicker insulated linesets may require a bigger bend radius. This part is the best solution to avoid crushing them.

[70]

SP.LFB.70

0504.00008.016

0504.00008.015

10 pcs

320 pcs

105

SP.TJ.105

0504.00115.016

0504.00115.015

10 pcs

480 pcs



SP.LFB.105

0504.00108.016

0504.00108.015

10 pcs

320 pcs

150


SP.TJ.150*

0504.00215.016

0504.00215.015

10 pcs

320 pcs





150

SP.LFB.150*

0504.00208.016

0504.00208.015

10 pcs

320 pcs

Duct Cap





Model	SP.DC.70	SP.DC.105	SP.DC.150*
Part Nr CW903	0504.00013.016	0504.00113.016	0504.00213.016
Part Nr CI902	0504.00013.015	0504.00113.015	0504.00213.015
Packing	10 pcs	10 pcs	10 pcs
Pallet	840 pcs (1) / 1680 pcs (2)	840 pcs (1) / 1680 pcs (2)	840 pcs

T-Joint

Model

Packing

Pallet

Model

Part Nr CW903

Part Nr CI902

Packing

Pallet

Part Nr CW903

Part Nr CI902

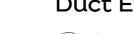


For Multi-split Systems / Reducer joints are required when combining

> a duct of 70mm/3" with a duct of 105mm/4"

> a duct of 105mm/4" with a duct of 150mm/6"






Duct End





Model	SP.DE.70
Part Nr CW903	0504.00014.016
Part Nr CI902	0504.00014.015
Packing	10 pcs
Pallet	320 pcs (1) / 640 pcs (2)



* For SPD.150mm (5,9") FITTINGs in CW903 pure white : contact us for availability, MOQ and OIM Please respect the recommendations of paint manufacturers for painting PVC, ASA, PE and PP plastics. We recommend painting in bright colours only.

Wall Rosette CW903 CI902

pure white ivory			
	70	105	150
Model	SP.WR.70	SP.WR.105	SP.WR.150*
Part Nr CW903	0504.00010.016	0504.00110.016	0504.00210.016
Part Nr CI902	0504.00010.015	0504.00110.015	0504.00210.015
Packing	10 pcs	10 pcs	10 pcs
Pallet	840 pcs	840 pcs	320 pcs

* For SPD.150mm (5,9°) FITTINGs in CW903 pure white : contact us for availability, MOQ and OIM Please respect the recommendations of paint manufacturers for painting PVC, ASA, PE and PP plastics. We recommend painting in bright colours only.







21

105











SP.DE.150*

SP.DE.:	105
0504.001	14.016
0504 001	14.015

0504.00114.016	0504.00214.016
0504.00114.015	0504.00214.015
10 pcs	10 pcs
480 pcs	320 pcs





OptimalDuct

Easy & Fast installation Protects the linesets and the unit Saves energy Extends the units life cycle Aesthetic Design Paintable UV-Resistant

the optimal way to protect your installation

OptimalDuct in 4 different sizes



Product features and benefits

1 man job	Use the SpinFix-clip to keep ducts contents strapped while installing the cover. Easy and Fast !	
Protective Film	Dirty hands while installing ? No worries ! Just remove the protective film from the ducts.	
Wide selection of duct sizes	Choose among the 4 different duct sizes available for your professional installation !	
Fast installation	Just click the fittings onto the duct to complete the installation.	

OptimalDuct



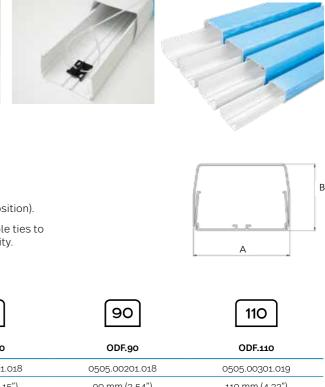
- > In pure white
- > With protective film.
- > Made of rigid PVC, UV-resistant.
- > High quality (usable from-20° C/-4° F to +60° C/140° F in a static position).
- > Thanks to the inside fixation rail, the SpinFix allows you to use cable ties to strap and keep the linesets in place, contributing to the duct rigidity.

	60	80	90	110
Model	ODF.60	ODF.80	ODF.90	ODF.110
Part Nr CW903	0505.00001.017	0505.00101.018	0505.00201.018	0505.00301.019
A = Width	60 mm (2,36")	80 mm (3,15")	90 mm (3,54")	110 mm (4,33")
B = Height	40 mm (1,57")	60 mm (2,36")	65 mm (2.56")	75 mm (2.95")
L=Length	2 M (6,5 ft)	2 M (6,5 ft)	2 M (6,5 ft)	2 M (6,5 ft)
Packing	12 pcs (24M)	8 pcs (16M)	8 pcs (16M)	4 pcs (8M)
Pallet	960 M (480pcs /40 box)	560 M (280 pcs / 35 box)	400 M (200 pcs / 25 box)	320 M (160 pcs / 40 box)

Spinfix

Model	SFIX1000
Part Nr	0508.00008.000
Packing	1000 pcs (Without Cable Tie







SpinFix + Cable Ties SFIXCT100 0508.00008.023 10 sets (1set = 100 x SpinFix & Cable Tie)

Flexy Kit

Protects your linesets from the external unit to the wall. Saving time when connecting 2 ducts is an art!

CW903 pure white*

- > 1x Flexible hose
- > 2x Flex connector
- > 1x Flex-end
- > 1x Stainless steel clamp



1 kit / box

D

	80	110
Model	OD.FLEX.80	OD.FLEX.110
Part Nr CW903	0505.00114.072	0505.00314.072
A x B	100 x 80 mm (3,94 x 3,15")	120 x 90 mm (4,72 x 3,54")
C (Inside ø)	60 mm (2,36")	80 mm (3,15")
D	90 mm (3,54")	110 mm (4,33")
Hose length	1 M (3,28 ft)	1 M (3,28 ft)
Packing	1 set	1 set
Pallet	80 sets	80 sets

* Flexible Hose and end cap are always in ivory (CI902) colour. SEE ALSO OUR OTHER FLEXIBLE SOLUTIONS in section "Castel Plus (R)"







0 C

Adjustable Flat Elbow



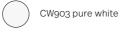
- > Adjustable between 90° and 135°
- > Uneven wall surfaces or specific installation require OptimalDuct® to be connected at various angles, the adjustable flat bend is the flexible solution for this problem

	80
Model	ODAFE.80
Part Nr CW903	0505.00115.015
Packing	10 pcs
Pallet	TBC





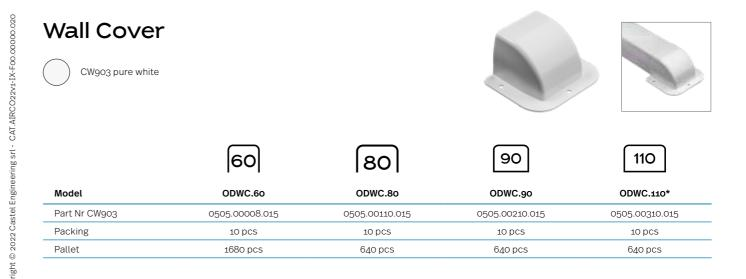
Connection Piece



	60	80
Model	ODC.60	ODC.80
Part Nr CW903	0505.00003.015	0505.00103.015
Packing	10 pcs	10 pcs
Pallet	840 pcs	1680 pcs



End Cap CWgo3 pure white				
	60	80	90	110
Model	ODEC.60	ODEC.80	ODEC.90	ODEC.110
Part Nr CW903	0505.00005.015	0505.00105.015	0505.00205.015	0505.00305.015
Packing	10 pcs	10 pcs	10 pcs	10 pcs
Pallet	840 pcs	1680 pcs	1680 pcs	640 pcs



* new part design



10 pcs

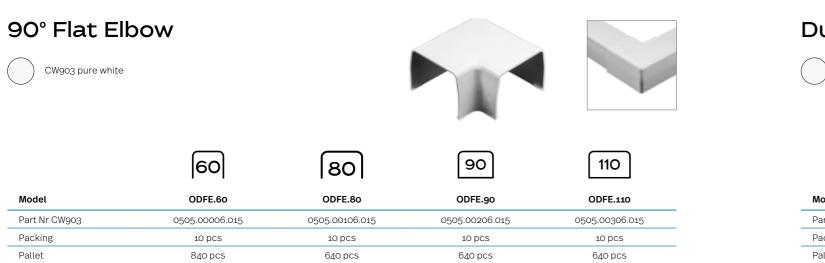
1680 pcs

90	110
ODC.90	ODC.110*
0505.00203.015	0505.00303.015

10 pcs

1680 pcs

27



640 pcs

640 pcs

Castel Airco

OPTIMALDUCT

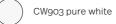
Pallet

840 pcs

90° Elbow Bend Inside

28

Duct Reducer



	80
Model	ODRJ.80.60
Part Nr CW903	0505.00108.01
Packing	10 pcs
Pallet	840 pcs

 \boldsymbol{c}

CW903 pure white 80 90 110 60 Model ODIC.60 ODIC.80 ODIC.90 ODIC.110 Part Nr CW903 0505.00007.015 0505.00107.015 0505.00207.015 0505.00307.015 Packing 10 pcs 10 pcs 10 pcs 10 pcs Pallet 840 pcs 1680 pcs 640 pcs 640 pcs

640 pcs

Flat Wall Rosette




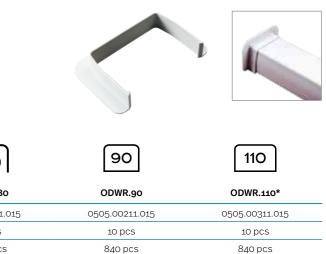
	60	80
Model	ODWR.60	ODWR.80
Part Nr CW903	0505.00009.015	0505.00111.0
Packing	10 pcs	10 pcs
Pallet	840 pcs	1680 pcs

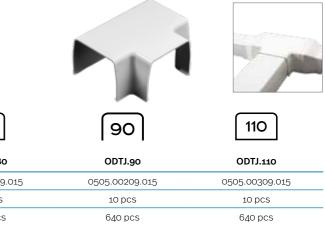
90° Elbow E	Bend Outsid	e		
	ြေ	80	90	0DC0.110 0505.00304.015 10 pcs 640 pcs
Model	ODCO.60	ODCO.80	ODCO.90	ODC0.110
Part Nr CW903	0505.00004.015	0505.00104.015	0505.00204.015	0505.00304.015
Packing	10 pcs	10 pcs	10 pcs	10 pcs
Pallet	840 pcs	1680 pcs	1680 pcs	640 pcs

000.00	T-Joint	
CAT.AIRC022v1-1X-F00.00000.02	CWgo3 pure white	
srl -		80
Castel Engineering	Model	ODTJ.80
Engi	Part Nr CW903	0505.00109.015
aste	Packing	10 pcs
2022 C	Pallet	640 pcs
t © 2(

Copv







ClimCLick®

Easy installation and super fast Click system

Premium fittings upgrade for Optimal Duct sizes 80 and 110

0

"Click and Done": mount without screws

Paintable

UV-resistant



protect your linesets in just one Click !

A super fast installation thanks to "click-fittings" and SpinFix.





step 1

Fix the bottom parts and the duct to the wall Easy and fast 'center to center' connection inside the Ducts.



Duct contents may vary according to installation configurations.

step 3

Lay the lineset, drain hose inside the duct, them without damaging neither deforming them. Cut off any excess of cable tie.



step 2

Place a cable tie in the SpinFix and insert and rotate the SpinFix onto the rail at the bottom of the Duct and ClimClick® fittings.

step 4

Cover with the top part of the Duct and remove the protection film.

CLIC

step 5

Install the fitting top (cover). No screws needed = clicking system



optional step*

Paint OptimalDuct® to match the wall colour.

Product features and benefits

Smart for a Fast installation	A) Climclick® fittings guide ducts postioningB) Spinfix holders with "center to center" indications	A
Premium fittings for a rigid installation	Finish your installation in just a few seconds ! Just click the top parts of the fittings over the ducts.	CLick
Also available in BLACK	Black fittings are individually packed in bags : no finger prints	

* Please respect the recommendations of paint manufacturers for painting PVC, ASA, PE and PP plastics. We recommend painting in bright colours only.

ClimClick® fittings are compatible with OptimalDuct sizes 80 and 110



Depending on installation configurations, ducts' contents may vary.

OptimalDuct[®]

- > With protective film.
- Made of rigid PVC, UV-resistant. >
- High quality (usable from-20° C/-4° F to +60° C/140° F in a static > position).
- > Thanks to the inside fixation rail, the SpinFix allows you to use cable ties to strap and keep the linesets in place, contributing to the duct rigidity.

CW903 pure white

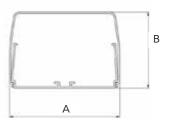
віаск	

Model	ODF.80	ODF.110	
Part Nr CW903	0505.00101.018	0505.00301.019	
Part Nr Black	0505.00101.031	0505.00301.031	
A = Width	80 mm (3,15")	110 mm (4,33")	
B = Height	60 mm (2,36")	75 mm (2.95")	
L=Length	2 M (6,5 ft)	2 M (6,5 ft)	
Packing	8 pcs (16M)	4 pcs (8M)	
Pallet	560 M (280 pcs / 35 box)	320 M (160 pcs / 40 box)	

SpinFix

Model	SFIX1000
Part Nr	0508.00008.000
Packing	1000 pcs (Without Cable Tie)













SpinFix + Cable Ties SFIXCT100 0508.00008.023

10 sets (1set = 100 x SpinFix & Cable Tie)

33

Wall cover

CW903 pure white NEW Black	80	110	
Model	ODWC.80	ODWC.110*	
Part Nr CW903	0505.00110.015	0505.00310.015	
Part Nr Black	0505.00110.031	0505.00310.031	
Packing	10 pcs	10 pcs	
Pallet	640 pcs	640 pcs	

Connection Piece

CW903 pure white New Bla	ck	
	80	110
Model	CCDC.80	CCDC.110
Part Nr CW903	0505.00580.000	0505.00585.000
Part Nr Black	0505.00580.031	0505.00585.031
Packing	6 pcs	6 pcs
Pallet	1008 pcs	384 pcs





110	
ODWP 110*	

Model	ODWR.80	ODWR.110*
Part Nr CW903	0505.00111.015	0505.00311.015
Part Nr Black	0505.00111.031	0505.00311.031
acking	10 pcs	10 pcs
allet	1680 pcs	840 pcs

80

90° Flat Elbow

CW903 pure white NEW Black		
	80	110
Model	CCDFE.80	CCDFE.110
Part Nr CW903	0505.00582.000	0505.00587.000
Part Nr Black	0505.00582.031	0505.00587.031
Packing	6 pcs	6 pcs
Pallet	384 pcs	288 pcs

* new part design

Please respect the recommendations of paint manufacturers for painting PVC, ASA, PE and PP plastics. We recommend painting in bright colours only.

90° Outside Corner



80

Model	CCDCO.80
Part Nr CW903	0505.00581.000
Part Nr Black	0505.00581.031
Packing	6 pcs
Pallet	384 pcs

Black

90° Inside Corner

CW903 pure white	Black
	80
Model	CCDCI.80
Part Nr CW903	0505.00583.000
Part Nr Black	0505.00583.031
Packing	6 pcs
Pallet	384 pcs

T-Joint

CW903 pure white NEW Black		
	80	110
Model	CCDTJ.80	CCDTJ.110
Part Nr CW903	0505.00584.000	0505.00589.000
Part Nr Black	0505.00584.031	0505.00589.031
Packing	6 pcs	6 pcs
Pallet	384 pcs	192 pcs

Duct Reducer

CW903 pure white	NEW Black	110
Model		ODRJ.110-80
Part Nr CW903		0505.00112.015
Part Nr Black		0505.00112.031
Packing		10 pcs
Pallet		1680 pcs

Please respect the recommendations of paint manufacturers for painting PVC, ASA, PE and PP plastics. We recommend painting in bright colours only.



35



CCDC0.110

0505.00586.000
0505.00586.031
6 pcs
384 pcs





CCDCI.110 0505.00588.000 0505.00588.031 6 pcs 288 pcs









Duct End

CW903 pure white			
	80	110	
Model	CCDDE.80*	CCDDE.110*	
Part Nr CW903	0505.00590.000	0505.00591.000	P
Packing	6 pcs	6 pcs	
Pallet	384 pcs	1008 pcs	

*These models are available ON REQUEST Please respect the recommendations of paint manufacturers for painting PVC, ASA, PE and PP plastics. We recommend painting in bright colours only.

Flexy Kit

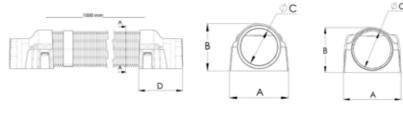
1 kit / box

Protects your linesets from the condenser unit to the wall. Saves time when connecting 2 ducts in special architectural configurations

CW903 pure white**

- > 1x Flexible hose
- > 2x Flex connector
- > 1x Flex-end
- > 1x Stainless steel clamp





	80	110	
Model	OD.FLEX.80	OD.FLEX.110	
Part Nr CW903	0505.00114.072	0505.00314.072	
AxB	100 x 80 mm (3,94 x 3,15")	120 x 90 mm (4,72 x 3,54")	
C (Inside ø)	60 mm (2,36")	80 mm (3,15")	50
D	90 mm (3,54")	110 mm (4,33")	0,00
Hose length	1 M (3,28 ft)	1 M (3,28 ft)	000.
Packing	1 set	1 set	1-IX-F00.00000.020
Pallet	80 sets	80 sets	(1-L)











Rodigas manufactures als Certified Quality products for







www.rodigas.it

37

EcoDuct

Easy and Fast to install Protects the linesets and the unit Helps saving energy Extends the units life cycle Aesthetic Design Paintable UV-Resistant

protects your installation and your equipment

Install Eco Duct in 5 easy steps with the SpinFix!





step 1

Fix the bottom parts and the duct to the wall. (Screws are not included.)



step 2

Place a cable tie in the SpinFix and insert and rotate the SpinFix onto the rail at the bottom of the Duct.

EcoDuct



Duct contents may vary according to installation configurations.

- > Material: Rigid PVC shockproof, UV stabilized, fire resistant
- > Allows a wide range of temperatures (-20° / +60° C in a static position)
- > Thanks to the inside fixation rail, the SpinFix allows you to use cable ties to strap and keep the linesets in place, contributing to the duct rigidity.



step 3

Lay the lineset , drain hose inside the duct, strap the cable tie around them without damaging neither deforming them. Cut off any excess of cable tie.

Duct contents may vary according to installation configurations.



step 5

Install the fitting top (cover). No screws needed = clicking system.



Cover with the top part

Optional

the wall colour.

Paint the Duct to match

step*

step 4

of the Duct and remove the **protective film CI902 Ivory white

80

Model	EDB.EDC.80 **	EDB.EDC.105
Part Nr CI902	0507.00001.021	0507.00101.021
A (Width)	80 mm (3.15")	105 mm (4.13")
B (Height)	60 mm (2.36")	60 mm (2.36")
L=Length	2 M (6,5 ft)	2 M (6,5 feet)
Packing	8 pcs (16 M)	6 pcs (12 M)
Pallet	400 M (200 pcs / 25 BOX)	300 M (150 pcs / 25 BOX)

Spinfix


SFIX1000	
0508.00008.000	
1000 pcs (Without Cable T	


* Please respect the recommendations of paint manufacturers for painting PVC, ASA, PE and PP plastics. We recommend painting in bright colours only. ** Protective film : applies only to EDB.EDC.80 ** Protective film : applies only to EDB.EDC.80



41















SpinFix + Cable Ties SFIXCT100

0508.00008.023 10 sets (1set = 100 x SpinFix & Cable Tie)

Tie)

Eco Wall Cover

	80	105	
Model	EWC.80	EWC.105	
Part Nr	0507.00007.022	0507.00107.022	
Packing	20 pcs	20 pcs	
Pallet	960 pcs	960 pcs	

Eco corner-In CI902 Ivory white

	80
Model	ECI.80
Part Nr	0507.00004.022
Packing	20 pcs
Pallet	960 pcs

Eco Corner-Out

CI902 Ivory white	
	80
Model	ECO.80
Part Nr	0507.00005.022
Packing	20 pcs
Pallet	1280 pcs

Eco Flat Elbow

CI902 Ivory white		
	80	105
Model	EFE.80	EFE.105
Part Nr	0507.00006.022	0507.00106.022
Packing	20 pcs	20 pcs
Pallet	960 pcs	960 pcs

Eco T-Junction

CI902 Ivory white	80
Model	ETJ.80
Part Nr	0507.00008.022
Packing	20 pcs
Pallet	640 pcs

Eco Flat Rosette

	80	105	
Model	EFR.80	EFR.105	
Part Nr	0507.00009.022	0507.00109.022	
Packing	20 pcs	20 pcs	
Pallet	1680 pcs	640 pcs	-

Eco Cap

)

CI902 Ivory white

80	105
ECAP.80	ECAP.105
0507.00002.022	0507.00102.022
20 pcs	20 pcs
1680 pcs	1680 pcs
	ECAP.80 0507.00002.022 20 pcs



CI902 Ivory white 80 105 Model ECON.80 ECON.105 Part Nr 0507.00003.022 0507.00103.022 Packing 20 pcs 20 pcs Pallet 1680 pcs 1680 pcs









105	
ECI.105	
0507.00104.022	

20 pcs 960 pcs


500	1



ECO.105
0507.00105.022
20 pcs
480 pcs









ETJ.105

0507.00108.022	
20 pcs	
480 pcs	



ArticaDuct

0

Easy and Fast to install Protects the linesets and the unit Helps saving energy Extends the units life cycle Aesthetic Design Paintable UV-Resistant

> aesthetically protects your installation

Install Artica Duct in 5 easy steps with the SpinFix.





step 1

Fix the bottom parts and the duct to the wall. (Screws are not included.)



step 2

Place a cable tie in the SpinFix and insert and rotate the SpinFix onto the rail at the bottom of the Duct.

step 3

Lay the lineset, drain hose inside the duct, strap the cable tie around them without damaging neither deforming them. Cut off any excess of cable tie.

Duct contents may vary according to installation configurations.



step 4


Cover with the top part of the Duct and remove the protective film.

Optional step*

Paint the Duct to match the wall colour.

ArticaDuct





Depending on installation configurations, ducts' contents may vary.

- > Made of rigid, shockproof, UV-stabilized fire resistant PVC
- > High-quality (usable from -20° C / -4° F to +60° C / 140° F in a static position-
- Thanks to the inside fixation rail, the SpinFix allows you to use cable > ties to strap and keep the linesets in place, contributing to the duct rigidity.
- > helps saving energy : linesets are protected against UV damage and climatic conditions
 - C1901 cream white

Model	AFR.60	AFR.80	AFR.110
Part Nr	0515.00001.017	0515.00101.018	0515.00201.019
A = Width	60 mm (2,36")	80 mm (3,15")	110 mm (4,33")
B = Height	40 mm (1,57")	60 mm (2,36")	75 mm (2.95")
L=Length	2 M (6,5 ft)	2 M (6,5 ft)	2 M (6,5 ft)
Packing	12 pcs (24M)	8 pcs (16M)	4 pcs (8M)
Pallet	960 M (480 pcs / 40 BOX)	640 M (320 pcs / 40 BOX)	320 M (160 pcs / 40 BOX)



step 5

Install the fitting top (cover). No screws needed = clicking system.



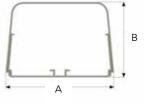
Spinfix Model SFIX1000 Part Nr 0508.00008.000 1000 pcs (Without Cable Ti Packing

* Please respect the recommendations of paint manufacturers for painting PVC, ASA, PE and PP plastics. We recommend painting in bright colours only.

ArticaDuct







80





SpinFix + Cable Ties SFIXCT100

	0508.00008.023
Гie)	10 sets (1set = 100 x SpinFix & Cable Tie)

47

Connection Piece

C1901 cream white				
	60	80	110	
Model	CLC.60	CLC.80	CLC.110	
Part Nr	0515.00003.066	0515.00103.066	0515.00203.022	
Packing	30 pcs	30 pcs	20 pcs	
Pallet	2520 pcs	5040 pcs	1680 pcs	



90°Internal Corner

C1901 cream white			
	60	80	110
Model	CLIC.60	CLIC.80	CLIC.110
Part Nr	0515.00007.064	0515.00107.063	0515.00207.062
Packing	8 pcs	6 pcs	4 pcs
Pallet	1344 pcs	1008 pcs	672 pcs

90° External Corner

C1901 cream white			
	60	80	110
Model	CLCO.60	CLCO.80	CLC0.110
Model	CEC0.00	0200.00	0100.110
Part Nr	0515.00004.020	0515.00104.065	0515.00204.063

90° Flat Elbow

C1901 cream white			
	60	80	110
Model	CLFE.60	CLFE.80	CLFE.110
Part Nr	0515.00006.015	0515.00106.064	0515.00206.063
Packing	10 pcs	8 pcs	6 pcs



End Cap

C1901 cream white		
	60	80
Model	CLEC.60	CLEC.80
Part Nr	0515.00005.020	0515.00105.065
Packing	12 pcs	9 pcs
Pallet	1008 pcs	1512 pcs

Wall Cover In/Out

(C1901 cream white		
		60	80
	Model	CLWC.60	CLWC.80
	Part Nr	0515.00008.065	0515.00108.063
	Packing	9 pcs	6 pcs
	Tucking	5 005	0 0 00

Flat Rosette

C1901 cream white		
	60	80
Model	CLFR.60	CLFR.80
Part Nr	0515.00009.015	0515.00109.064
Packing	10 pcs	8 pcs
	0.15	
Pallet	840 pcs	1344 pcs

	T-Junction		
	C1901 cream white		
		80	
000	Model	CLTJ.80	
	Part Nr	0515.00110.062	
	Packing	4 pcs	
24110	Pallet	672 pcs	
5			

ArticaDuct 49



CLEC.110

0515.00205.063	
6 pcs	
1008 pcs	





CLWC.110

0515.00208.062	
4 pcs	
672 pcs	






CLFR.110

0515.00209.064	
8 pcs	
1344 pcs	





02151110	
0515.00210.037	
2 pcs	
128 pcs	



Reduction

To be used in combination with the T-JUNCTION

80	110
CLRJ.80-60	CLRJ.110-80
0515.00111.020	0515.00211.064
12 pcs	8 pcs
1008 pcs	1344 pcs
	CLRJ.80-60 0515.00111.020 12 pcs

Adjustable Flat Elbow

C1901 cream white		
	80	110
Model	CLAFE.80	CLAFE.110
Part Nr	0515.00112.063	0515.00212.062
Packing	6 pcs	4 pcs
Pallet	1008 pcs	672 pcs



Flexy Cover kit The direct through the wall solution! See page 56





1x Flexible hose

1x Flex-end

2x Flex connector


>

>

>

Protects your linesets from the condenser unit to the wall. Saves time when connecting 2 ducts in special architectural configurations







Model	AD.FLEX.80
Part Nr	0515.00114.072
AxB	100 x 80 mm (3,94 x 3,15")
C (Inside ø)	60 mm (2,36")
D	90 mm (3,54")
Hose length	1 M (3,28 ft)
Packing	1 set
Pallet	80 sets

* Flexible Hose and end cap are always in ivory (CI902) colour. SEE ALSO OUR OTHER FLEXIBLE SOLUTIONS in section "Castel Plus"



1 kit / box



Castel Plus®

Roof inlets Easybend® Wall sleeve Split covers Anti vibration pads Roof supports

> protect the linesets running the roof with Flexy Tube see next pages ->



Flexy Cover Kit

The NEW cover kit , also for HEAT PUMPTS Protects your linesets from the external unit to the wall when no ducts are needed.



> 1x Wall connection piece

- > 1x Flexible hose
- > 1x Strechable End cap

Model	FCK.75
Part Nr	0508.00004.000
Diameter ø	80mm (3,15")
Flexible Length	1 M (3,28 ft)
Packing	1 BOX
Pallet	80 BOX





Flexy Tube

50 M long flexible hose to cover and protect your linesets. Ideal for long linesets running on roofs



Model	FLEX.60	FLEX.80
Part Nr	0103.00597.000	0103.00596.000
Diameter ø	60mm (3,15")	80mm (2,36")
Flexible Length	50 M (164,04 ft)	50 M (164,04 ft)
Packing	ROLL of 50 M (164,04 ft)	ROLL of 50 M (164,04 ft)
Packing	1 ROLL	1 ROLL
Pallet	6 ROLL (300 M)	5 ROLL (250 M)



Copyright © 2022 Castel Engineering srl - CALAIRCU22V1-1A-F00.00000.02

right © 2022 Castel Engineering srl - CAT.AIRCO22v1-IX-F00.0000







Mountblocks Heavy Duty 100mm



> 360 kg / 794 lbs max. allowable spread-load capacity per item*

Black

- > Condenser unit fixation bolts included
- > Packaged in pairs
- > Suitable for a large range of units (mounting rail feature)
- > High quality (usable from -20° C/-4° F to +60° C/140° F in a static position)
- > UV Resistant





Model	EX.38-350	EX.B38-450	EX.A38-1000
Part Nr CW	0502.00001.007	0502.00002.007	0502.00003.0009
Part Nr Black	0502.00001.008	0502.00002.0008	0502.00003.010
Length	350mm (13,78")	450mm (17,72")	1000mm (39,37")
Width x Height	100x100mm (3,94 x 3,94")	100x100mm (3,94 x 3,94")	100x100mm (3,94 x 3,94")
Packing	1 BOX = 6 x 2 pcs	1 BOX = 6 x 2 pcs	1 BOX = 2 pcs
Pallet	48 BOX (576 pcs)	40 BOX (480 pcs)	95 BOX (190 pcs)

Mountblock Mini 80mm



- > 120 kg / 265 lbs max. allowable spread-load capacity per item*
- > Unit fixation bolts included
- Suitable for a large range of units (mounting rail feature) >
- > High-quality (usable from -20° C/-4° F to +60° C/140° F in a static position)

EX.137-350	EX.B137-450	EX.A137-1000
0502.00012.007	0502.00013.008	0502.00017.009
350mm (13,78")	450mm (17,72")	1000mm (39,37")
80x80mm (3,15 x 3,15")	80x80mm (3,15 x 3,15")	80x80mm (3,15 x 3,15")
1 BOX = 6 x 2 pcs	1 BOX = 6 x 2 pcs	1 BOX = 2 pcs
63 BOX (756 pcs)	55 BOX (660 pcs)	95 BOX (190 pcs)
	0502.00012.007 350mm (13,78") 80x80mm (3,15 x 3,15") 1 BOX = 6 x 2 pcs	0502.00012.007 0502.00013.008 350mm (13,78") 450mm (17,72") 80x80mm (3,15 x 3,15") 80x80mm (3,15 x 3,15") 1 BOX = 6 x 2 pcs 1 BOX = 6 x 2 pcs

Mountblocks Eco 100mm

Black

White

- > 160 kg / 350 lbs max. allowable spread-load capacity per item*
- > Suitable for a large range of units (mounting rail feature)
- > High quality (usable from -20° C/- 4° F to $+60^{\circ}$ C/ 140° F in a static position)
- > UV Resistant
- > Condenser unit fixation bolts included





Model	EX.83-350**	EX.C83-450	EX.A83-1000**
Part Nr CW	0502.00007.007	0502.00008.007	0502.00009.009
Part Nr Black	0502.00007.008	0502.00008.008	0502.00010.010
Length	350mm (13,78")	450mm (17,72")	1000mm (39,37")
Width x Height	100x100mm (3,94 x 3,94")	100x100mm (3,94 x 3,94")	100x100mm (3,94 x 3,94")
Packing	1 BOX = 6 x 2 pcs	1 BOX = 6 x 2 pcs	1 BOX = 2 pcs
Pallet	48 BOX (576 pcs)	40 BOX (480 pcs)	95 BOX (190 pcs)

* Based on tests carried out on 450mm model. Check safety parameters that are appropriate for your intended use and contact us if necessary. ** Available only on request

Mountblock End Cap Black White White > For Mountblock Heavy Duty (EX.38) and Mountblock Eco (EX.83) Model INJ.181 Model Part Nr CW 0502.00018.036 Part Nr CW Part Nr Black 0502.00018.040 Small Packing Small Packing 1 SET = 4 pcs Packing Packing 25 SETS (100 pcs)



*Based on tests carried out on 450mm model. Check safety parameters that are appropriate for your intended use and contact us if necessary.





Anti-vibration Pads

- > Performs better than rubber or cork for equivalent size
- > Special composite foam core
- > More efficient than solid rubber vibration damping
- > Ideal for vibration suppression of residential-packaged condensing units



Model	MP-2E	MP-3E	MP-4E	MP-6E
Part Nr	0901.00001.E02	0901.00001.E03	0901.00001.E04	0901.00001.E06
Dimensions (mm)	50 x 50 x 22 mm	75 x 75 x 22 mm	100 X 100 X 22 mm	150 x 150 x 22 mm
Dimensions (inch)	1,97 × 1,97 × 0,87"	2,95 x 2,95 x 0,87"	3,94 x 3,94 x 0,87"	5,90 x 5,90 x 0,87"
Packing	48 pcs	36 pcs	24 pcs	24 pcs
PALLET	8640 pcs	4320 pcs	2400 pcs	864 pcs



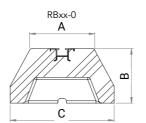
Rubber Blocks

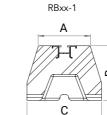
- > Universal rail: 42 x 22 mm (for other rail design, contact us)
- > Widths : 180 mm or 130 mm
- > Bolt set is included (not in riser blocks)
- > Blocks strapped per pair (not the risers)



Model	RB25-0/180	RB40-0/180	RB60-0/180	RB100-0/180
Part Nr	0502.02528.000	0502.04028.000	0502.06028.000	0502.01028.000
Length x Width x Height	250 x 180 x 95 mm	400 x 180 x 95 mm	600 x 180 x 95 mm	1000 x 180 x 95 mm
Length x Width x Height	9,84 x 7,09 x 3,74"	15,75 x 7,09 x 3,74"	23,62 x 7,09 x 3,74"	39,37 x 7,09 x 3,74"
Spread Load /pc	120 kg	180 kg	300 kg	350 kg
Packing	1 SET = 2 pcs	1 SET = 2 pcs	1 SET = 2 pcs	1 SET = 2 pcs
Pallet	90 SETS (180 pcs)	60 SETS (120 pcs)	40 SETS (80 pcs)	20 SETS (40 pcs)

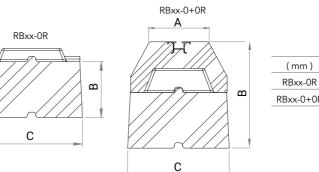
Model	RB25-1/130	RB40-1/130	RB60-1/130	RB100-1/130,
Part Nr	0502.12528.000	0502.14028.000	0502.16028.000	0502.11028.000
Length x Width x Height	250 x 130 x 95 mm	400 x 130 x 95 mm	600 x 130 x 95 mm	1000 x 130 x 95 mm
Length x Width x Height	9,84 x 5,12 x 3,74"	15,75 x 5,12 x 3,74"	23,62 x 5,12 x 3,74"	39,37 x 5,12 x 3,74"
Spread Load /pc	120 kg	180 kg	300 kg	350 kg
Packing	1 SET = 2 pcs	1 SET = 2 pcs	1 SET = 2 pcs	1 SET = 2 pcs
Pallet	135 SETS (270 pcs)	90 SETS (180 pcs)	60 SETS (120 pcs)	36 SETS (72 pcs)





(mm) RBxx-0 RBxx-1

Model	RB-RISER 60-0/180	RB-RISER 100-0/180
Part Nr	0502.26028.000	0502.21028.000
Length x Width x Height	600 x 180 x 105 mm	1000 x 180 x 105 mm
Length x Width x Height	23,62 x 7,09 x 4,13"	39,37 x 7,09 x 4,13"
Spread Load /pc	300 kg	300 kg
Packing	1 pc	1 pc
Pallet	72 pcs	36 pcs

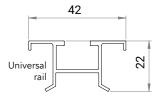


RBxx-0R RBxx-0+0R





A B C 113 95 180			
113 95 180	А	В	С
	113	95	180
92 95 130	92	95	130







	А	В	С
		105	190
ł	113	200	190

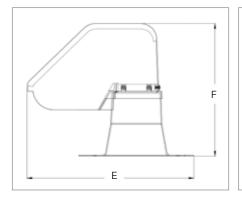
Roof Inlet

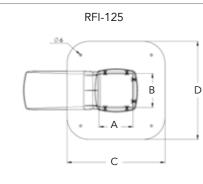
White

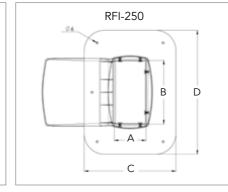
> The right solution for rooftop installation requiring linesets to run through the roof.















Model	RFI-125	RFI-250
Part Nr	0508.00007.037	0508.00006.037
Colour	white	white
Inside dimensions A x B	125 x 125 mm (4,92 x 4,92")	125 x 250 mm (4,92 x 9,84")
Outside dimensions C x D	360 x 360 mm (14,17 x 14,17")	360 x 490 mm (14,17 x 19,29")
Outside dimensions E x F	520 x 415 mm (20,47 x 16,34")	530 x 420 mm (20,87 x 16,54")
Packing	1 PC	1 PC
Pallet	30 PCS	32 PCS

Easybend

Air conditioning lineset bender No more kinks or leaks when bending your linesets

- > The tool that you need to bend linesets when installing split systems
- Easiest way to bend dual tubes without damaging their insulation >
- > Reusable after cleaning!
- > No need for springs or heavy equipment!
- > Only for linesets made from soft copper






step 1

Bend to required angle.

step 2

Insert the flexible bender of the right diameter into the copper tube





ben-

No	more	kink	s or
ber	nding	your	line
	9	9	

Reus	sable if kept clean. The	be
ders	are ready for the next	
inst	allation.	

CAT.AIRC				
	Model		I	EZB
Copyright © 2022 Castel Engineering srl	Part Nr		0508.0	00010.000
ineer	Colour	Red	Green	
l Eng	ø (mm) fits tube	4mm for 1/4"	6mm for 3/8"	9n
aste	Length	4 M (13,12 ft)	4 M (13,12 ft)	4
022 C	Small Packing		1 SET contains the 4 differe	ent diamete
© 50	Packing		15 SE	TS / BOX
right	PALLET		135	SETS
Cop				





Retract the flexible bender.



Scan QR-code and watch the easy-to-use video

EZB-XT* 0508.00011.000 Yellow Blue White)mm for 1/2" 12mm for 5/8" 16mm for 3/4" 1 M (13,12 ft) 4 M (13,12 ft) 4 M (13,12 ft) ters (=colours) / BAG 1 SET per BAG 10 SETS / BOX 90 SETS



leaks when esets

Wall Sleeve

White

- > Protects the insulation of the lineset tubes from damage when passing through the wall
- > The collar covers indoor drill imperfections
- > Cut to adjust to wall tickness, between 100mm / 3,94" and 350mm / 13.78"
- > The hole should be made with a diameter of 64mm / 2.52"







xt Ø100 m
t Ø 64 mm

Model	WSLV
Part Nr	0508.00005.028
Colour	white
Packing	10 pcs
PALLET	320 pcs





Roof Bracket

- > Adjustable for sloped roof (min 9°, max 45°)
- Galvanized steel, powder coated ivory white >
- > With vibration damping accessories

Model	MT650
Part Nr	0501.00016.059
Colour	ivory white
Crossbar	800mm (31,50")
Arm Length	520mm (20,47")
Max spread load *capacity	140 kg (308,6 lbs)
Packing	1 PC
PALLET	108 pcs

Vibration Dampers

- > Rubber vibration dampers.
- Manufactured from natural rubber (55° Sh A) >
- External M8-male threaded rod + nuts + washers >
- > Foreseen to combine with brackets



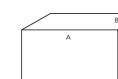


Model	BVDCO
part Nr	0503.00002.006
Part shape	Conical
Dimensions (rubber body) mm	30 x 45 x 25 (h)mm
Dimensions (rubber body) (")	1,18 x 1,77 x 0,99" (h) inch
Thread	M8
Max spread load*capacity	150 kg (330 lbs) / SET
Packing	4 pcs / SET
Small Packing	50 SETS (200 pcs)
PAL	1800 SETS (36 BOX)

* Maximum spread load capacity : expressed for spread loading both arms of the bracket

Split Covers

- > Protects your installation while minimizing its visual impact
- > Made from treated wood (for outdoor use)
- > Easy & fast installation
- > Inclined roof avoiding water stagnation
- > Can be painted if required
- > Allows air flow
- > Stainless steel screws







Ö

Part Nr 0516.00001.000 0516.00001.001 0516.00001.002 Outside Width (A) 1110mm (43,31") 1160mm (45,67") 1360mm (53,54") Inside Width (A) 950mm (37,40") 1000mm (39,37") 1200mm (47,22") Outside Depth (B) 580mm (22,83") 580mm (22,83") 580mm (22,83") Inside Depth (B) 540mm (21,26") 540mm (21,26") 540mm (21,26") Outside Height (C) 740mm (29,13") 990mm (38,98") 1580mm (62,20") Inside Height (C) 720mm (38,35") 970mm (38,19") 1560mm (61,42")	Model	SPC700	SPC950	SP1600
Inside Width (A) 950mm (37,40") 1000mm (39,37") 1200mm (47,22") Outside Depth (B) 580mm (22,83") 580mm (22,83") 580mm (22,83") Inside Depth (B) 540mm (21,26") 540mm (21,26") 540mm (21,26") Outside Height (C) 740mm (29,13") 990mm (38,98") 1580mm (62,20") Inside Height (C) 720mm (38,35") 970mm (38,19") 1560mm (61,42")	Part Nr	0516.00001.000	0516.00001.001	0516.00001.002
Outside Depth (B) 580mm (22,83") 580mm (22,83") 580mm (22,83") Inside Depth (B) 540mm (21,26") 540mm (21,26") 540mm (21,26") Outside Height (C) 740mm (29,13") 990mm (38,98") 1580mm (62,20") Inside Height (C) 720mm (38,35") 970mm (38,19") 1560mm (61,42")	Outside Width (A)	1110mm (43,31")	1160mm (45,67")	1360mm (53,54")
Inside Depth (B) 540mm (21,26") 540mm (21,26") 540mm (21,26") Outside Height (C) 740mm (29,13") 990mm (38,98") 1580mm (62,20") Inside Height (C) 720mm (38,35") 970mm (38,19") 1560mm (61,42")	Inside Width (A)	950mm (37,40")	1000mm (39,37")	1200mm (47,22")
Outside Height (C) 740mm (29,13") 990mm (38,98") 1580mm (62,20") Inside Height (C) 720mm (38,35") 970mm (38,19") 1560mm (61,42")	Outside Depth (B)	580mm (22,83")	580mm (22,83")	580mm (22,83")
Inside Height (C) 720mm (38,35") 970mm (38,19") 1560mm (61,42")	Inside Depth (B)	540mm (21,26")	540mm (21,26")	540mm (21,26")
	Outside Height (C)	740mm (29,13")	990mm (38,98")	1580mm (62,20")
	Inside Height (C)	720mm (38,35")	970mm (38,19")	1560mm (61,42")
Packing 10 pcs /PAL 10 pcs /PAL 5 pcs /PAL	Packing	10 pcs /PAL	10 pcs /PAL	5 pcs /PAL









Cylinder shaped

Foot dampers



AcquaRing®

No glue needed Saves installation time Connects rigid pipes with hoses Easy to (re)adjust Convenient connecting


quick and easy products for condensate water removal

AcquaRing[®] system

- > No glue = **no waiting time** = fast installation
- > No glue = (re)adjustable and extendable
- > With **pre-mounted** O-ring
- > Pre-lubricated for easy connection



step 1



step 3 Pre-mounted O-ring and pre-lubricated





step 2 Chamfer and deburr



step 4



Scan QR-code and watch the easy-to-use video

Rigid Drain Pipes */**



- > Made of rigid, self-extinguishing PVC
- > No glue needed, fast installation
- > Chamfer and deburr before inserting into a fitting
- > We recommend the use of non-agressive installation grease
- > Designed for use only for air conditioning condensation water without any pressure



Model	RDP.20	RDP.25	RDP.32
Part Nr	0513.00001.021	0513.00101.021	0513.00201.021
Colour	white	white	white
L=Length	2 M	2 M	2 M
External diameter	20 mm	25mm	32mm
Internal Diameter	18mm	22,5mm	29mm
Packing	100M (50 pcs)	60M (30 pcs)	40M (20 pcs)
PALLET	4000M (2000 pcs)	2400M (1200 pcs)	1600M (800 pcs)

* Pre-mounted and pre-lubricated O-rings : CHAMFER and DEBURR the pipe before inserting it in fittings to avoid damage to the O-rings ! ** To be used only for the outlet of air conditioning condensation water (without pressure)

Designed for use only for air conditioning condensation water without any pressure





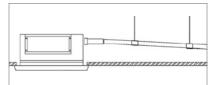
> 32 mm

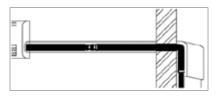
25 mm

20 mm

NO GLUE NEEDED







RDP 45° Connection*/**



Model	RDP20-C45	RDP25-C45	RDP32-C45
part Nr	0513.00002.022	0513.00102.022	0513.00202.022
Colour	white	white	white
Packing	240 pcs (12 x 20)	200 pcs (10 x 20)	100 pcs (5 x 20)
PALLET	7680 pcs (32 BOX)	6400 pcs (32 BOX)	3200 pcs (32 BOX)

RDP 90° Connection*/**



RDP20-C90	RDP25-C90	RDP32-C90
0513.00003.022	0513.00103.022	0513.00203.022
white	white	white
240 pcs (12 x 20)	140 pcs (7 x 20)	100 pcs (5 x 20)
7680 pcs (32 BOX)	4480 pcs (32 BOX)	3200 pcs (32 BOX)
	0513.00003.022 white 240 pcs (12 x 20)	0513.00003.022 0513.00103.022 white white 240 pcs (12 x 20) 140 pcs (7 x 20)

RDP T-connection*/**



Model	RDP20-T	RDP25-T	RDP32-T
Part Nr	0513.00005.022	0513.00105.022	0513.00205.022
Colour	white	white	white
Packing	160 pcs (8 x 20)	100 pcs (5 x 20)	60 pcs (3 x 20)
PALLET	5120 pcs (32 BOX)	3200 pcs (32 BOX)	1920 pcs (32 BOX)

RDP Extension*/**

White



Model	RDP20-XT	RDP25-XT	RDP32-XT
part Nr	0513.00006.022	0513.00106.022	0513.00206.022
Colour	white	white	white
Packing	240 pcs (12 x 20)	200 pcs (10 x 20)	100 pcs (5 x 20)
PALLET	7680 pcs (32 BOX)	6400 pcs (32 BOX)	3200 pcs (32 BOX)



RDP-Clip

White > For wall and ceiling

Reducer*/**



Transparent Sifon** 📼



> Avoids bad smells!

- > Can only be installed vertically
- > Transparent for an easy inspection

Model	RDP.SIF-V	
Part Nr	0514.00008.022	
Colour	Transparent	
A = Internal Ø	for 16 / 18 / 20 mm	
B =External Ø	for 16 / 18 / 20 mm	
Packing	20 PC	
Pallet	960 pcs (48 BOX)	

Tray Outlet Connection**



> For a professional connection to a drain pan

TO25
0513.00544.000
white
20mm
100 X 1 pc
6400 pcs (64 BOX)


* Pre-mounted and pre-lubricated O-rings : CHAMFER and DEBURR the pipe before inserting it in fittings to avoid damage to the O-rings ! ** To be used only for the outlet of air conditioning condensation water (without pressure)



RDP25-20 RD	RDP32-25 RD
0513.00107.022	0513.00207.022
white	white
200 pcs (10 x 20)	100 pcs (5 x 20)
12800 pcs (64 BOX)	6400 pcs (64 BOX)

RDP20-CLIP	RDP25-CLIP	RDP32-CLIP
0513.00004.022	0513.00104.022	0513.00204.022
white	white	white
500 pcs (25 x 20)	500 pcs (25 x 20)	500 pcs (25 x 20)
32000 (64 BOX)	32000 (64 BOX)	24000 (48 BOX)





RDP Sifon*/**

White

- > Avoids bad smells!
- > Can be installed vertically and horizontally
- > Various connection combinations possible. Contact us
- > Inspectable






*

1111111

RDP.SIF-OHV Model Part Nr 0514.00007.022 Colour white A = Ø 20mm B = Internal Ø 16 - 18mm Packing 20 X 1 PC



Transparent 6-9 Drain Hose**

1280 pcs (64 x 20)

Transparent

Pallet

> Connects to condensate water removal pumps

Model	A.DPT.95
Part Nr	0511.00201.033
Colour	Transparent
External Ø	9mm
Internal Ø	6mm
Packing	50M (ROLL)
Pallet	5000M (100 ROLL)



* Pre-mounted and pre-lubricated O-rings : CHAMFER and DEBURR the pipe before inserting it in fittings to avoid damage to the O-rings ! ** To be used only for the outlet of air conditioning condensation water (without pressure)


& Inspection

Condensation hose Connection Soft-Rigid (CCSR)**

> We recommend the use of hose clamps (not supplied) to ensure watertightness

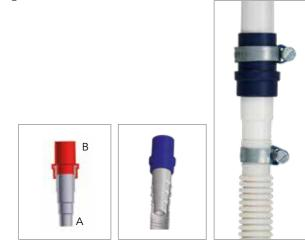


Model	CCSR.16	CCSR.18	CCSR.20	CCSR.25	CCSR.32
Part Nr	0514.00001.022	0514.00002.022	0514.00003.022	0514.00004.022	0514.00005.022
A = External Ø	14 / 16 / 18 / 20 mm	14 / 16 / 18 / 20 mm	14 / 16 / 18 / 20 mm	14 / 16 / 18 / 20 mm	14 / 16 / 18 / 20 mm
B = Internal Ø	16 mm	18 mm	20 mm	25 mm	32 mm
Colour (soft part)	Yellow	Red	Blue	Green	Grey
Pakcing (small)	20 pcs				
Packing	300 pcs (15x20 pcs)				
Pallet	9600 pcs (32 BOX)				



** To be used only for the outlet of air conditioning condensation water (without pressure). CHAMFER and DEBURR the pipe before inserting it in CCSR fittings to avoid damage





Corrugated Drain Hose**

White

- > For the removal of air conditioning condensation water
- > Connects to Ø 16, 18 and 20mm systems
- > With regular cut marks
- > 50 M hose in a carton box



Model	A.DP.96
Part Nr	0511.00301.033
Colour	white
Connections	16 - 18 - 20 mm
Packing	50 M (BOX)
Pallet	4500 M (90 BOX)

Condensation Connect Y**



~

Hoses

> Connects to A.DP.96 drain hoses



Model	CCY
Part Nr	0511.00003.022
Top connections Ø	2 x 20mm
Bottom connections Ø	1 X 18mm
Packing	200 pcs
Pallet	9600 pcs (48 BOX)

Pre-installation Boxes with Vertical Outlet**



- > Built-in box for pre-installation of air-conditioning systems
- > Connections for Ø 16, 18 and 20 mm drain pipes and hoses



Model	E-BOX VO-L	E-BOX BVO-L
Part Nr	0510.00101.022	0510.00103.022
Colour	white	white
Dimensions (mm)	427 x 95 x 65mm	530 x 95 x 65mm
Dimensions (inch)	16,81 x 3,74 x 2,56"	20,87 x 3,74 x 2,56'"
Packing	25 X 1 PC	20 X 1 PC
Pallet	500 PCS (20 BOX)	400 PCS (20 BOX)

Spiral Drain Hose **




- > For the removal of air conditioning condensation water
- > Smooth Inside



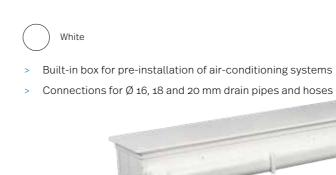
Model	A.DPS.16	A.DPS.20
Part Nr	0511.00101.034	0511.00102.034
Connects to	16mm	20mm
Packing	30 M (ROLL)	30 M (ROLL)
Pallet	4320 M (144 ROLLs)	3360 M (112 ROLLs)

Condensation Connect Y Smooth**



Model	CCSY
Part Nr	0511.00103.022
Connections	16 - 18- 20 mm
Packing	100 pcs (5 x 20)
Pallet	3200 pcs (32 BOX)

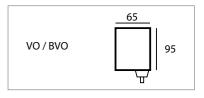
Pre-installation Boxes with Horizontal Outlet**

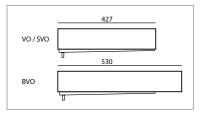


Model	E-BOX HO-L	E-BOX BHO-L
Part Nr	0510.00001.022	0510.00003.022
Colour	white	white
Dimensions (mm)	427 x 95 x 65mm	530 x 95 x 65mm
Dimensions (inch)	16,81 x 3,74 x 2,56"	20,87 x 3,74 x 2,56'"
Packing	20 X 1 PC	20 x 1 PC
Pallet	400 PCS (20 BOX)	400 PCS (20 BOX)

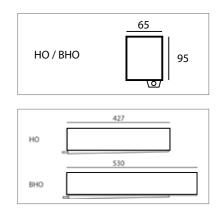
** To be used only for the outlet of air conditioning condensation water (without pressure)











Condensation Trays

White

Model Part Nr

Colour

Length (A)

Width (B)

Packing Pallet

- > Tray for the collection of condensation water
- > Made from rigid UV-stabilized plastics (no rust)
- > Adjustable arm fixation
- > Moulded water outlet for \emptyset 16 mm, 18 mm and 20 mm.
- > Connects to standard drain pipes and drain hoses



AIR CONDITIONING LINE SET BENDER



EASY

TO USE!

REUSABLE

IF CLEAN!

4 mm

for 1/4"





Δ

В



70 pcs



75 pcs

12 mm for 5/8"
 9 mm for 1/2"
 6 mm for 3/8


ONLY FOR

SOFT COPPER!

_____ 16 mm

NEW ADD-ON for 3/4"





FrameFoot®

Adjustable height Easy to install Equipped with plastic foot and anti vibration rubber mat

Galvanized steel

Personalized projects on request

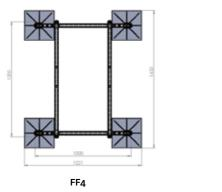


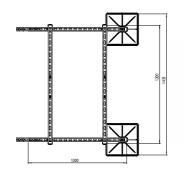
FrameFoot[®] Heavy Duty

- > Heavy Duty supporting system for external units
- > Modular and Extendable

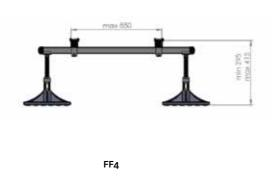


Model	FF4	FF2-EXT
Part Nr	0502.00027.004	0502.00027.002
Max spread load capacity	500 kg / M²	500 kg / M²
Packing	1 SET	1 SET





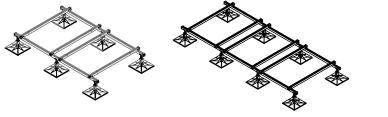
FF2-EXT



FF4

FF2-EXT

Other FrameFoot® configurations or solutions can be available on request. Contact us

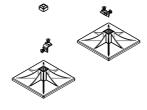




FF8



HF-600




HF-DIY.01

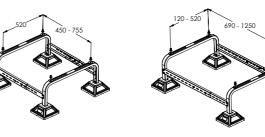
FrameFoot[®] Mini



- > Compact anti-vibration stand > Fits particularly well heat pumps
- > Comes complete in 1 single box



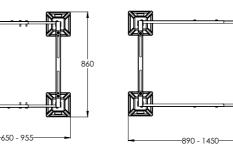
Model	FF-755	FF-1250 Mono	FF-1250-VR
Part Nr	0502.00030.000	0502.00030.001	0502.00030.002
Max spread load capacity	360 kg	450 kg	450 kg
Colour	Black grey (7021)	Black grey (7021)	Black grey (7021)
Max unit Width (W) x Depth (D)	755 (29,72") x 520mm (20,47")	1250 (49,21") x 520mm (20,47")	1250 (49,21") x 820mm (32,28")
Min unit Width (W) x Depth (D)	450 (17,72") x 120mm (4,72")	690 (27,16") x 120mm (4,72")	690 (27,16") x 120mm (4,72")
Min - Max height	330 - 370mm (12,99" x 14,57")	330 - 370mm (12,99" x 14,57")	330 - 370mm (12,99" x 14,57")
Inclination (roof)	min. 0° - max. 5°	min. 0° - max. 5°	min. 0° - max. 5°
Packing	1 BOX	1 BOX	1 BOX
Pallet	40 BOX	40 BOX	30 BOX





FF-1250 Mono

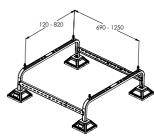
ī

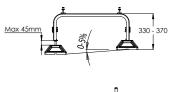


XFrameFoot®



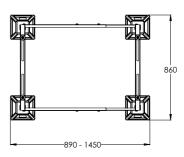








FF-1250 VR



79



by Castel Engineering

HYGIENIC ACCESSORIES AND CEILING SUSPENSIONS FOR AGRO-ALIMENTARY, COLD- AND CLEANROOM INDUSTRIES

CONTACTUS

COVINGS BACKING PROFILES PLINTHS SUSPENSIONS



ENGINEERED QUALITY PRODUCTS FROM THE ORIGINAL MANUFACTURER SINCE 1987





www.castel-engineering.com

Castel Engineering srl (H.Q.) Rue de la Royenne 84 7700 Mouscron - Belgium

T. +32 56 33 68 40 info@castel-engineering.com castel-engineering.com Castel Engineering Polska Sp. z o.o. Tomaszowice Kolonia 126 21-002 Tomaszowice - Poland

T. + 48 81 503 28 22 biuro@castel-engineering.com **castel-engineering.com** Rodigas Srl Via Giacomelli, 10, 35010 Limena (Padova) - Italy

Tel. +39 049 884 00 56 Email. info@rodigas.it www.rodigas.it/en